

Bid 643 New HVAC Modernization Project for Rio Mesa High School

BID CLARIFICATION ADDENDUM #2

Dated: January 11, 2021

All interested parties seeking to submit responses to the Oxnard Union High School District's Bid #643 shall execute the certification at the end of this addendum and shall attach the addendum to the documents submitted to the District.

The Oxnard Union High School District hereby amends Bid 643 New HVAC Modernization Project for Rio Mesa High School <u>as follows:</u>

1) Below scope of work has been added to the project:

Demo & haul existing carpet, any type of padding & wall base. Prep substrate, furnish & install new VCT flooring tile and wall base. Protect existing walls, doors and door thresholds from damage.

Bldg. M: Room 33 (875 sq. ft.)

Bldg. N: Room 7A (160 sq. ft.), 7B (280 sq. ft.)

Install per manufacturers' instructions.

Flooring Tile: Armstrong, "Sterling", #51904, 12"x12" tile Wall Base: Armstrong, "Jet Black", 4" Vinyl Wall Base

2) Floor Plan Reconstruction Note #3 shall be revised as follows:

General contractor shall patch and repair all affected existing finishes, refer to finish schedule. In all rooms where work occurs, all walls, doors, and frames are to be primed and painted, refer to existing specifications.

3) Please refer to Attachment A for Architect's addendum #2

BIDDER'S CERTIFICATION

I acknowledge receipt o	the foregoing Addendum # 2 and accept all conditions contained her	ein.
Dated:	BIDDER:	
	(company/entity)	
By:	Printed Name:	
(authorized represe	tative signature)	
Title:		

Bid Clarification Addendum #2 Attachment A Architect's Addendum #2 Rio Mesa HS

1035 Lancaster Blvd Lancaster, CA 93534 661. 949 . 0771 flewelling-moody.com



January 11, 2021

The following changes and/or clarifications shall be made to the drawings and specifications and all other conditions shall remain the same. All changes and/or clarifications provided shall be included in the scope of contracted work. Pursuant to PR13-01 all work that requires approval by the DSA shall not begin until said approvals are obtained.

SPECIFICATIONS

1. No Change

DRAWINGS

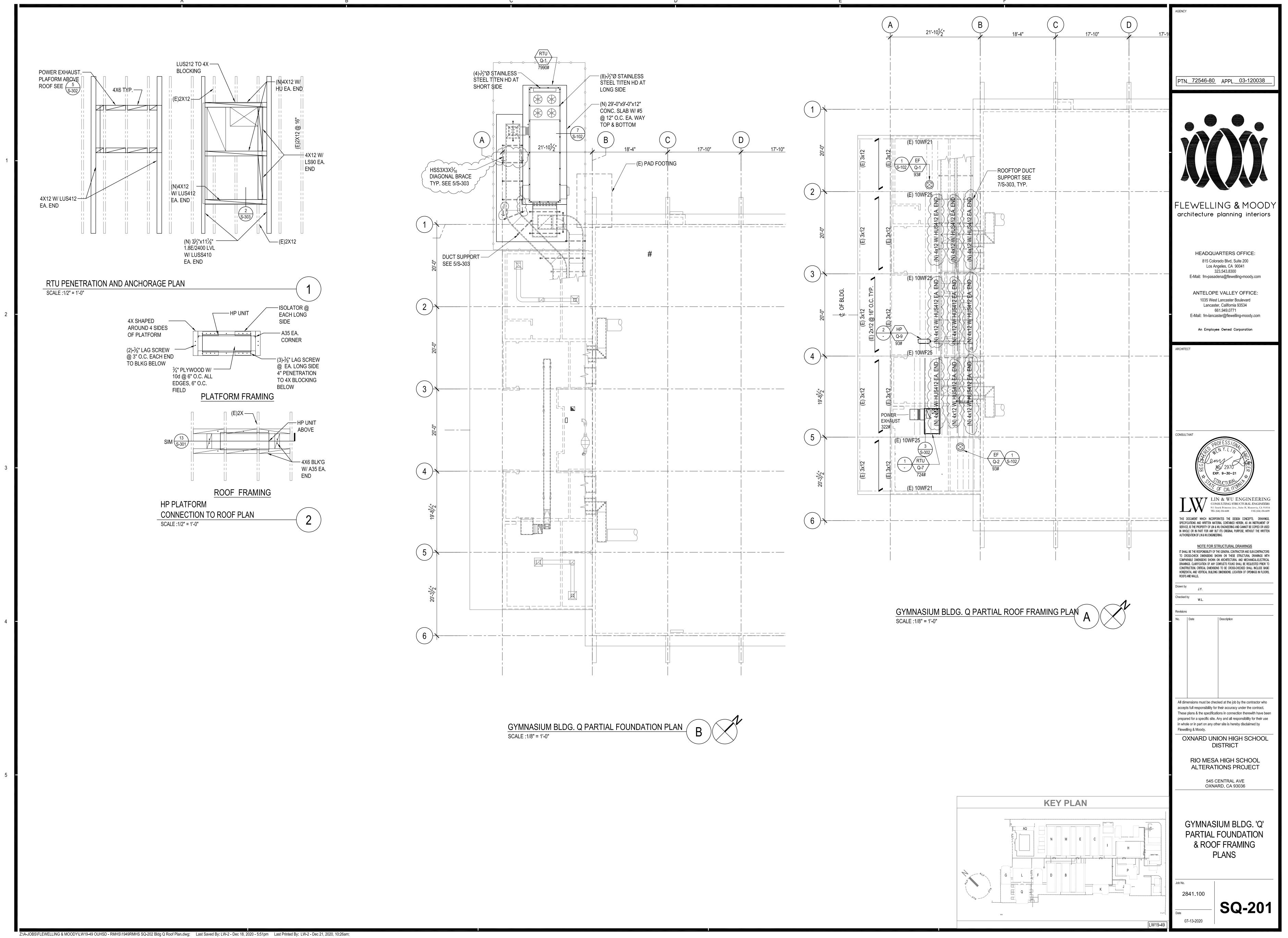
- 1. Sheet SQ-201
 - a. **Revise** sheet SQ-201 per clouded changes shown on Addendum No. 2 Sheet SQ-201.
- 2. Sheet S-303
 - a. **Revise** sheet S-303 per clouded changes shown on Addendum No. 2 Sheet S-303.

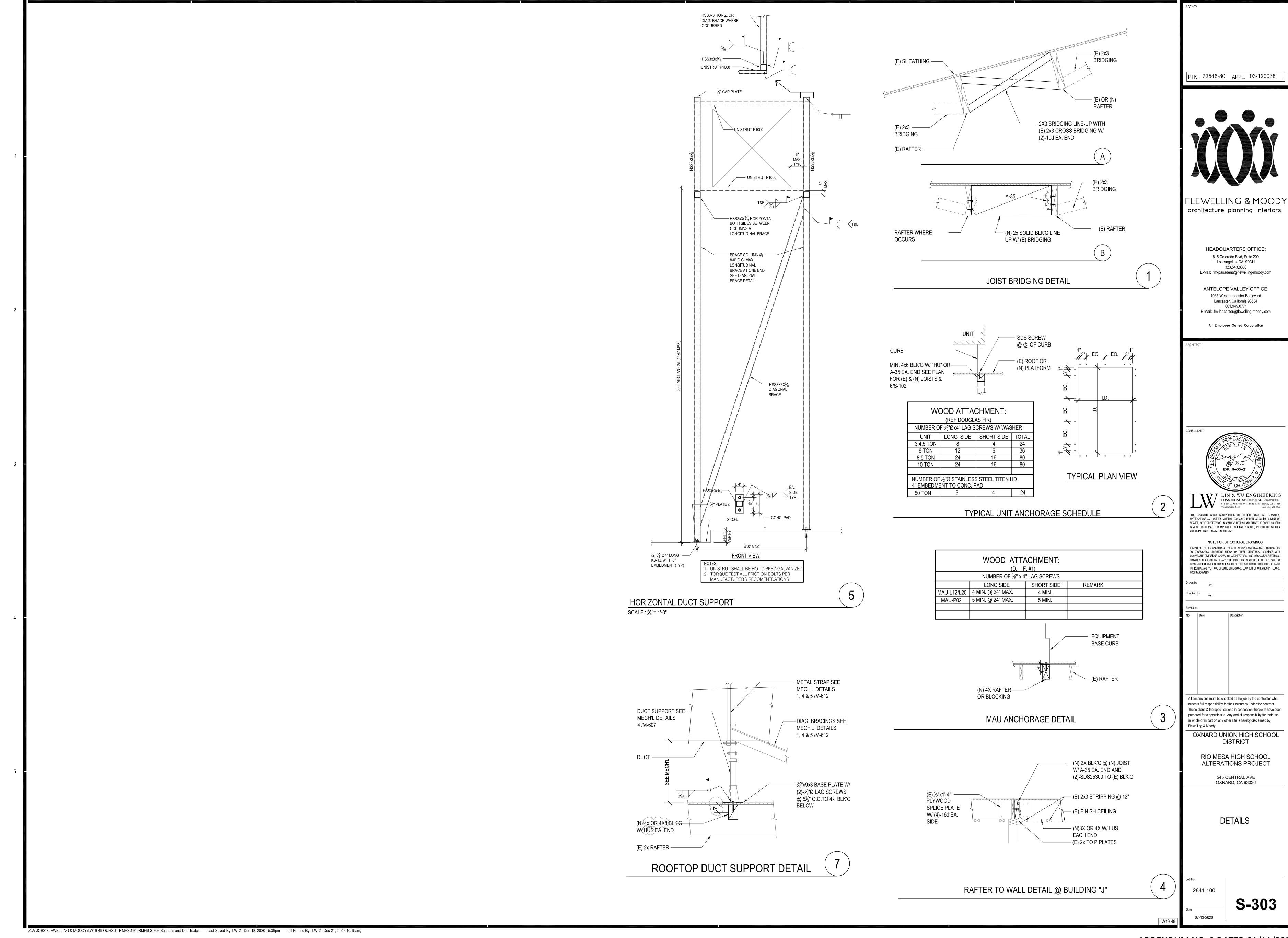
BID RFI's

- 1. The following responses to submitted RFI's shall apply to all bidders:
 - a. Viola RFI#03: See attachment #1 from Viola
 - i. Response: See responses written on attachment #1. All drawings shall become a part of the contract.

Flewelling & Moody,

Irvine Carrillo



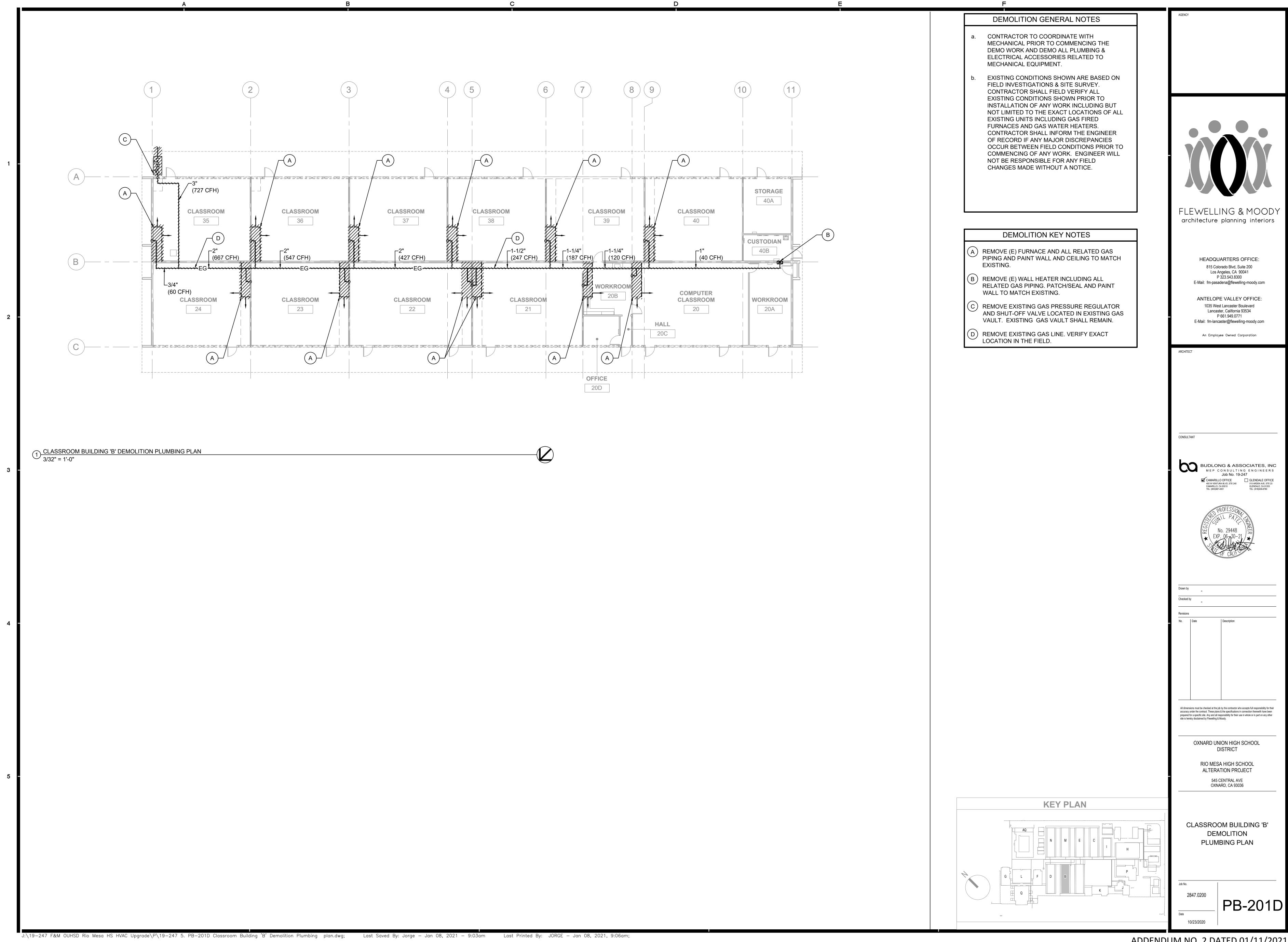


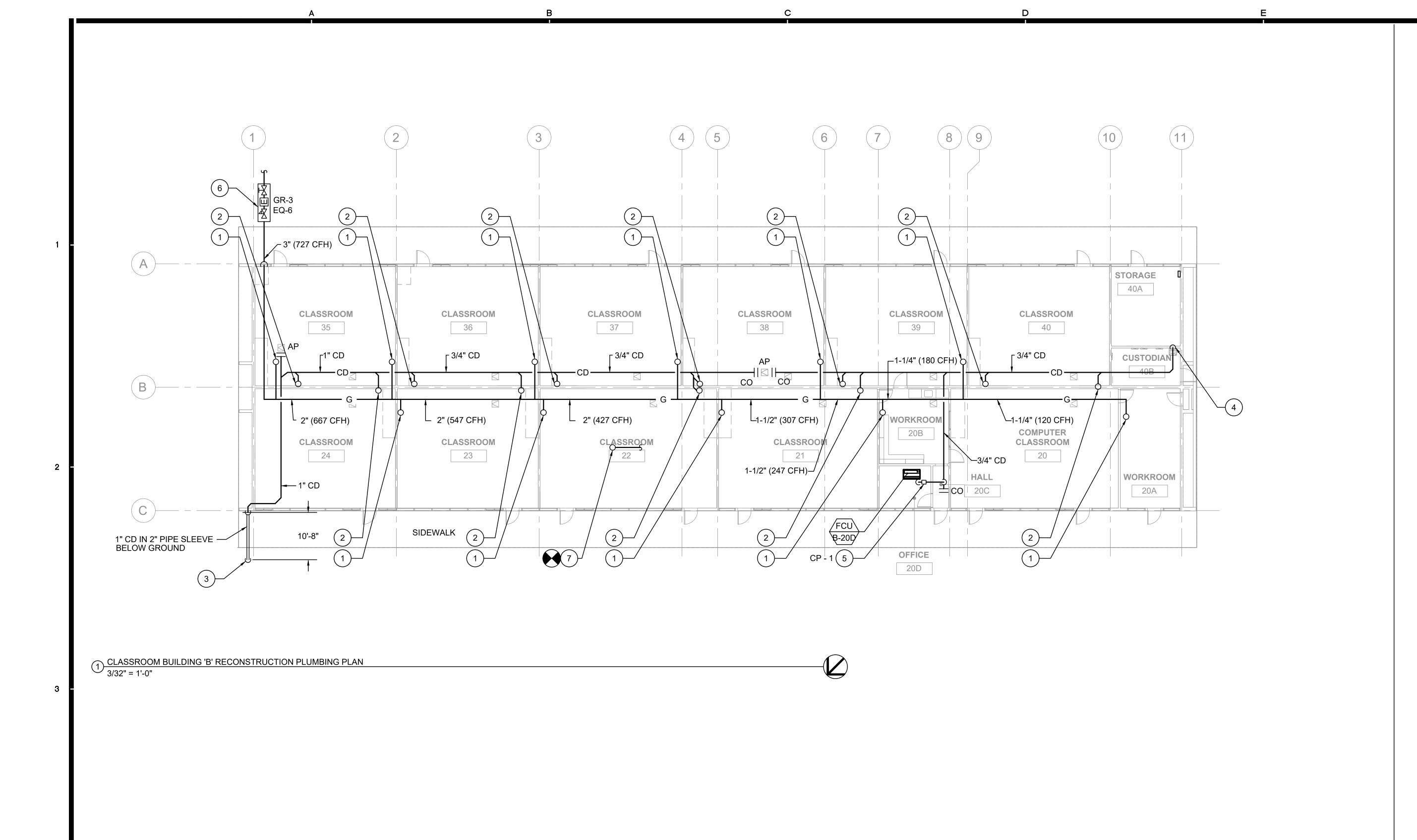


ATTACHMENT #1

RFI BID CLARI	FICATION REQUES	Γ		RFI#_	003
REQUESTED BY:	Nick Shipp			DATE:	1/6/2021
PROJECT NAME: Bid 643 New HVAC Modernization for Rio Mes			or Rio Mesa High	Spec #: _	
SUBMITTED TO:	Oxnard Union High Scho	ool District		PGS:	6
ATTENTION:	Arvind Balaji & Karl Aldridge	EMAIL:	abalaji@bernards.com, kaldridge@bernards.com	FAX:	
YOUR RESPONSE	TO THE FOLLOWING B	SID CLARIF	SICATION REQUEST IS R	EQUIRED I	BY ASAP
natural gas piping but do			-201D, and PP-201D the notes say show all natural gas piping that ne		
service entrance on the op Please clarify the correct (3)Plan sheet PK-202 sho	oposite side of the building then we location of the natural gas service we the new natural gas piping bei	where plan shee e entrance at the ing ran on the r	oof. There is no detail showing ho	service enterin	ng the building.
new piping to the structur	e. Please provide a detail for the	roof top pipe si	ipports.		
			Check here if addition	al pages atta	ched 🗵
PROPOSED SOLUT	TION				
None currently.					
			Check here if addition	al pages atta	ched
The following informa order or an approval f	-	to your bid	clarification request above.	This is not a	ı change
Sheets are updated Sheets are updated Attached detail 9 is	d				
Jorge Avila - Budlong	& Associates - 01/08/2020				
ALL DRAWINGS SHALL BE	COME A PART OF THE CONTRACT.				_
Rv•			Check here if addition	al pages atta	ched

Name:	_ Title:	Date:





- a. THERE SHALL BE NO SERVICE INTERRUPTION.b. PRIOR TO COMMENCING WORK CONTRACTOR
- b. PRIOR TO COMMENCING WORK CONTRACTOR SHALL VERIFY EXACT DEPTH AND LOCATION OF EXISTING GAS PIPING LINES AT THE FIELD.
- c. ALL PIPING ON THIS PLAN SHALL BE CONCEALED INSIDE THE WALL, FLOOR OR CEILING UNLESS NOTED OTHERWISE.
- d. REPAIR PAVING AFTER INSTALLATION AND INSPECTION OF UTILITIES INSTALLED. PAINT FLOOR TO MATCH PREVIOUS CONDITIONS.
- e. ALL NEW PIPE PENETRATION AT THE ROOF SHALL BE PROPERLY SEALED BY THE INSTALLING ROOF CONTRACTOR. SEE ARCHITECTURAL DRAWINGS.

CONSTRUCTION KEY NOTES

- 1 PROVIDE GAS TO THE MECHANICAL UNIT LOCATED ON THE ROOF.
- PROVIDE CONDENSATE DRAIN TO THE MECHANICAL UNIT LOCATED ON ROOF.
- 1" CD IN 2" PIPE SLEEVE TO DRY PIT PERDETAIL
 #8 P003. REPAIR SIDEWALK TO MATCH EXISTING
 CONDITIONS. VERIFY EXACT LOCATION IN
 FIELD.
- PROVIDE 3/4" PUMPED CONDENSATE DRAIN TO THE LAVATORY TAIL PIECE. (SEE DET.#3.1/P-002)
- 5 CONDENSATE PUMP CONNECTED TO FAN COIL UNIT.
- 6 PROVIDE NEW GAS PRESSURE REGULATOR, EARTHQUAKE VALVE AND SHUT-OFF VALVE.
- 7 3/4" CW SUPPLY TO HOSE BIBB LOCATED ON ROOF. CONNECT WITH EXISTING WATER HEADER. CONTRACTOR TO VERIFY EXACT LOCATION ON FIELD.

FLEWELLING & MOODY architecture planning interiors

HEADQUARTERS OFFICE:

815 Colorado Blvd, Suite 200
Los Angeles, CA 90041
P 323.543.8300
E-Mail: fm-pasadena@flewelling-moody.com

ANTELOPE VALLEY OFFICE:

1035 West Lancaster Boulevard
 Lancaster, California 93534
 P 661.949.0771

E-Mail: fm-lancaster@flewelling-moody.com

An Employee Owned Corporation

ARCHITECT

BUDLONG & ASS

BUDLONG & ASSOCIATES, INC

MEPCONSULTING ENGINEERS

Job No. 19-247

CAMARILLO OFFICE

400 W VENTURA BLVD, STE 240
CAMARILLO, CA 93010
TEL: (805)987-4001

GLENDALE, CA 91203
TEL: (818)638-8780



Drawn by ______Checked by _____

Revisions
No. Date

All dimensions must be checked at the job by the contractor who accepts full responsibility for their accuracy under the contract. These plans & the specifications in connection therewith have been

prepared for a specific site. Any and all responsibility for their use in whole or in part on any other

OXNARD UNION HIGH SCHOOL DISTRICT

OXNARD, CA 93036

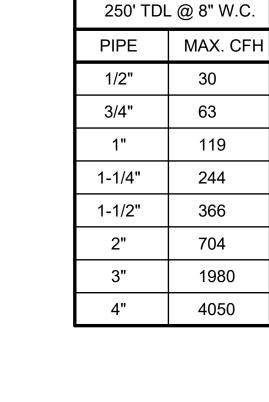
site is hereby disclaimed by Flewelling & Moody.

RIO MESA HIGH SCHOOL ALTERATION PROJECT 545 CENTRAL AVE

CLASSROOM BUILDING 'B' RECONSTRUCTION PLUMBING PLAN

Job No. 2847.0200

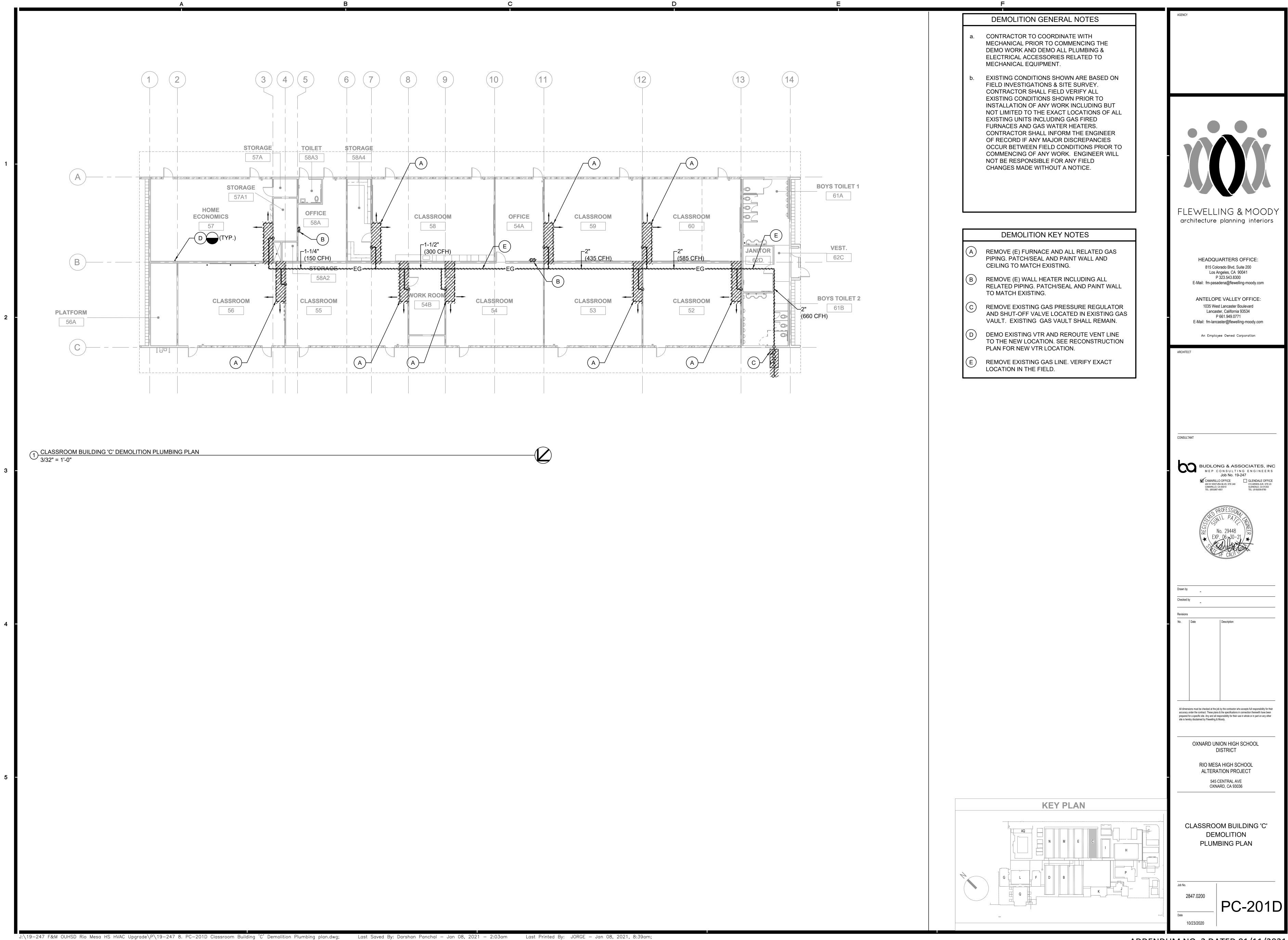
PB-201

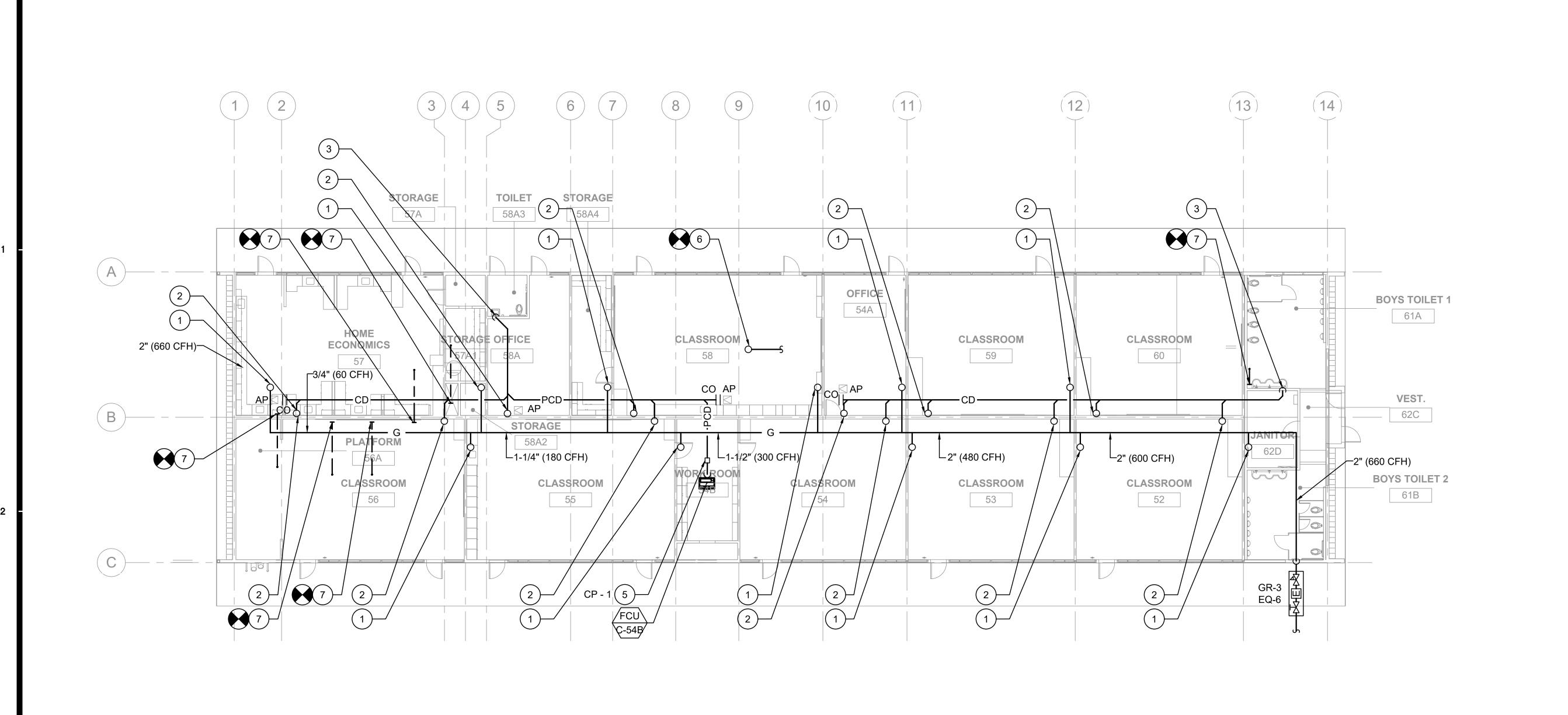


KEY PLAN

LOW PRESSURE

GAS SIZING CHART





 $1 \frac{\text{CLASSROOM BUILDING 'C' RECONSTRUCTION PLUMBING PLAN}}{3/32" = 1'-0"}$

GENERAL NOTES

a. THERE SHALL BE NO SERVICE INTERRUPTION.

- b. PRIOR TO COMMENCING WORK CONTRACTOR SHALL VERIFY EXACT DEPTH AND LOCATION OF
- EXISTING GAS PIPING LINES AT THE FIELD.c. ALL PIPING ON THIS PLAN SHALL BE CONCEALED INSIDE THE WALL, FLOOR OR CEILING UNLESS

NOTED OTHERWISE.


- d. REPAIR PAVING AFTER INSTALLATION AND INSPECTION OF UTILITIES INSTALLED. PAINT FLOOR TO MATCH PREVIOUS CONDITIONS.
- e. ALL NEW PIPE PENETRATION AT THE ROOF SHALL BE PROPERLY SEALED BY THE INSTALLING ROOF CONTRACTOR. SEE ARCHITECTURAL DRAWINGS.

CONSTRUCTION KEY NOTES

- 1 PROVIDE GAS TO THE MECHANICAL UNIT LOCATED ON THE ROOF.(SEE DET.#4.1/P-002)
 - 2 PROVIDE CONDENSATE DRAIN TO THE MECHANICAL UNIT LOCATED ON ROOF.
 - 3 PROVIDE 3/4" PUMPED CONDENSATE DRAIN TO THE LAVATORY TAIL PIECE. (SEE DET.#3.1/P-002)
- 4) PROVIDE NEW GAS PRESSURE REGULATOR,
- EARTHQUAKE VALVE AND SHUT-OFF VALVE.

 5 CONDENSATE PUMP CONNECTED TO FAN COIL
- 6) 3/4" CW SUPPLY TO HOSE BIBB LOCATED ON
- ROOF. CONNECT WITH EXISTING WATER HEADER. CONTRACTOR TO VERIFY EXACT LOCATION ON FIELD.
- 7 NEW VENT THROUGH ROOF LOCATION. VERIFY EXACT LOCATION IN THE FIELD.

_	RESSURE NG CHAR
250' TDL	_ @ 8" W.C
PIPE	MAX. CF
1/2"	30
3/4"	63
1"	119
1-1/4"	244
1-1/2"	366
2"	704
3"	1980
4"	4050



FLEWELLING & MOODY architecture planning interiors

HEADQUARTERS OFFICE:

815 Colorado Blvd, Suite 200

Los Angeles, CA 90041

P 323.543.8300

E-Mail: fm-pasadena@flewelling-moody.com

ANTELOPE VALLEY OFFICE:

1035 West Lancaster Boulevard
 Lancaster, California 93534
 P 661.949.0771
E-Mail: fm-lancaster@flewelling-moody.com

An Employee Owned Corporation

ARCHITECT

CONSULTANT

BUDLONG & ASSOCIATES, INC

MEPCONSULTING ENGINEERS

Job No. 19-247

CAMARILLO OFFICE

400 W VENTURA BLVD, STE 240
CAMARILLO, CA 93010
TEL: (805)987-4001

GLENDALE, CA 91203
TEL: (818)638-8780



Checked by

Revisions

No. Date Description

All dimensions must be checked at the job by the contractor who accepts full responsibility for their accuracy under the contract. These plans & the specifications in connection therewith have been prepared for a specific site. Any and all responsibility for their use in whole or in part on any other

OXNARD UNION HIGH SCHOOL DISTRICT

RIO MESA HIGH SCHOOL ALTERATION PROJECT 545 CENTRAL AVE

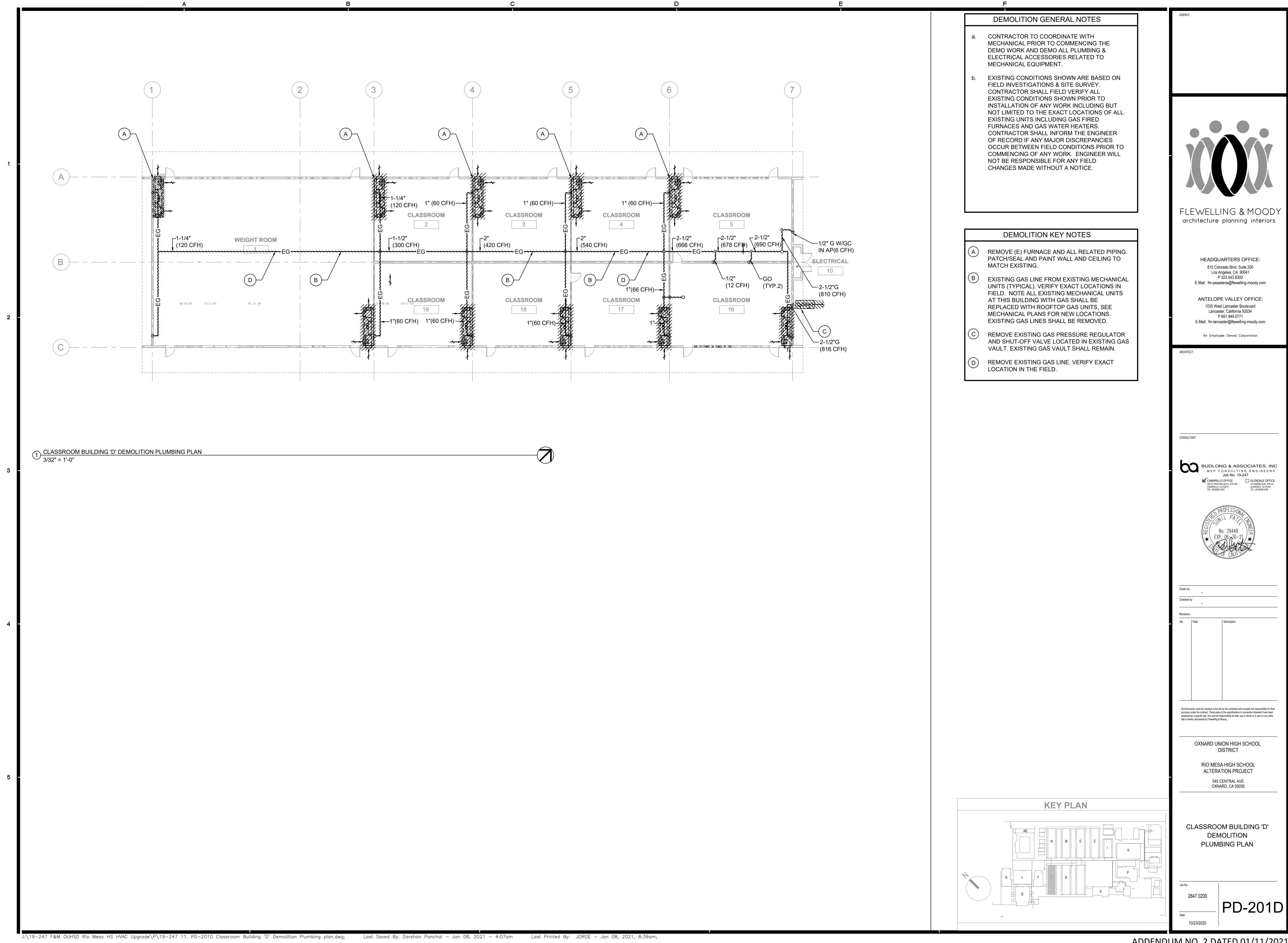
CLASSROOM BUILDING 'C' RECONSTRUCTION PLUMBING PLAN

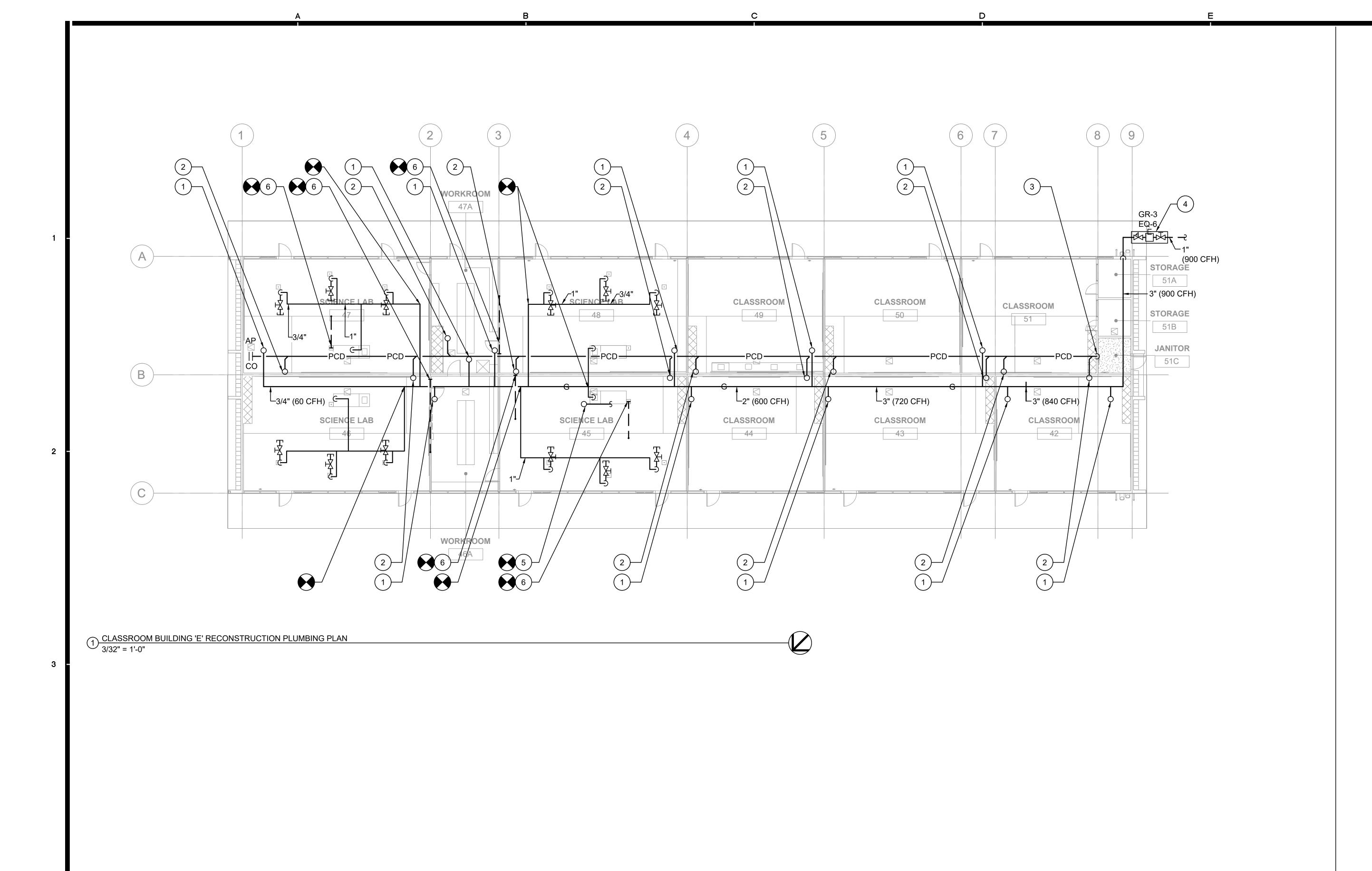
OXNARD, CA 93036

Job No.
2847.0200

10/23/2020

PC-201






- a. THERE SHALL BE NO SERVICE INTERRUPTION.
- PRIOR TO COMMENCING WORK CONTRACTOR SHALL VERIFY EXACT DEPTH AND LOCATION OF EXISTING GAS PIPING LINES AT THE FIELD.
- c. ALL PIPING ON THIS PLAN SHALL BE CONCEALED INSIDE THE WALL, FLOOR OR CEILING UNLESS NOTED OTHERWISE.
- d. REPAIR PAVING AFTER INSTALLATION AND INSPECTION OF UTILITIES INSTALLED. PAINT FLOOR TO MATCH PREVIOUS CONDITIONS.


e. ALL NEW PIPE PENETRATION AT THE ROOF SHALL BE PROPERLY SEALED BY THE INSTALLING ROOF CONTRACTOR. SEE ARCHITECTURAL DRAWINGS.

CONSTRUCTION KEY NOTES

- 1 PROVIDE GAS TO THE MECHANICAL UNIT LOCATED ON THE ROOF.(SEE DET.#4.1/P-002)
- 2 PROVIDE CONDENSATE DRAIN TO THE MECHANICAL UNIT LOCATED ON ROOF.
- 3 PROVIDE 3/4" PUMPED CONDENSATE DRAIN TO THE JANITOR SINK.
- PROVIDE NEW GAS PRESSURE REGULATOR, EARTHQUAKE VALVE AND SHUT-OFF VALVE.
- 3/4" CW SUPPLY TO HOSE BIBB LOCATED ON ROOF. CONNECT WITH EXISTING WATER HEADER. CONTRACTOR TO VERIFY EXACT LOCATION ON FIELD.
- 6 NEW VENT THROUGH ROOF LOCATION. VERIFY EXACT LOCATION IN THE FIELD.

LOW PRESSURE GAS SIZING CHART 250' TDL @ 8" W.C. PIPE MAX. CFF 1/2" 30 3/4" 63 1" 119
PIPE MAX. CFI 1/2" 30 3/4" 63
1/2" 30 3/4" 63
3/4" 63
1" 119
1-1/4" 244
1-1/2" 366
2" 704
3" 1980
4" 4050





FLEWELLING & MOODY architecture planning interiors

HEADQUARTERS OFFICE:

815 Colorado Blvd, Suite 200
Los Angeles, CA 90041
P 323.543.8300
E-Mail: fm-pasadena@flewelling-moody.com

ANTELOPE VALLEY OFFICE:

1035 West Lancaster Boulevard
 Lancaster, California 93534
 P 661.949.0771

E-Mail: fm-lancaster@flewelling-moody.com

An Employee Owned Corporation

ARCHITECT

CONSULTANT

BUDLONG & ASSOCIATES, INC

MEPCONSULTING ENGINEERS

JOB NO. 19-247

CAMARILLO OFFICE

400 W VENTURA BLVD, STC 240

CAMARILLO, CAS 3010

TEL: (805)987-4001

GLENDALE, CAS 91203

TEL: (818)638-8780



Drawn by

Checked by

Revisions

No. Date Description

All dimensions must be checked at the job by the contractor who accepts full responsibility for their accuracy under the contract. These plans & the specifications in connection therewith have been prepared for a specific site. Any and all responsibility for their use in whole or in part on any other site is hereby disclaimed by Flewelling & Moody.

OXNARD UNION HIGH SCHOOL DISTRICT

ALTERATION PROJECT

545 CENTRAL AVE
OXNARD, CA 93036

RIO MESA HIGH SCHOOL

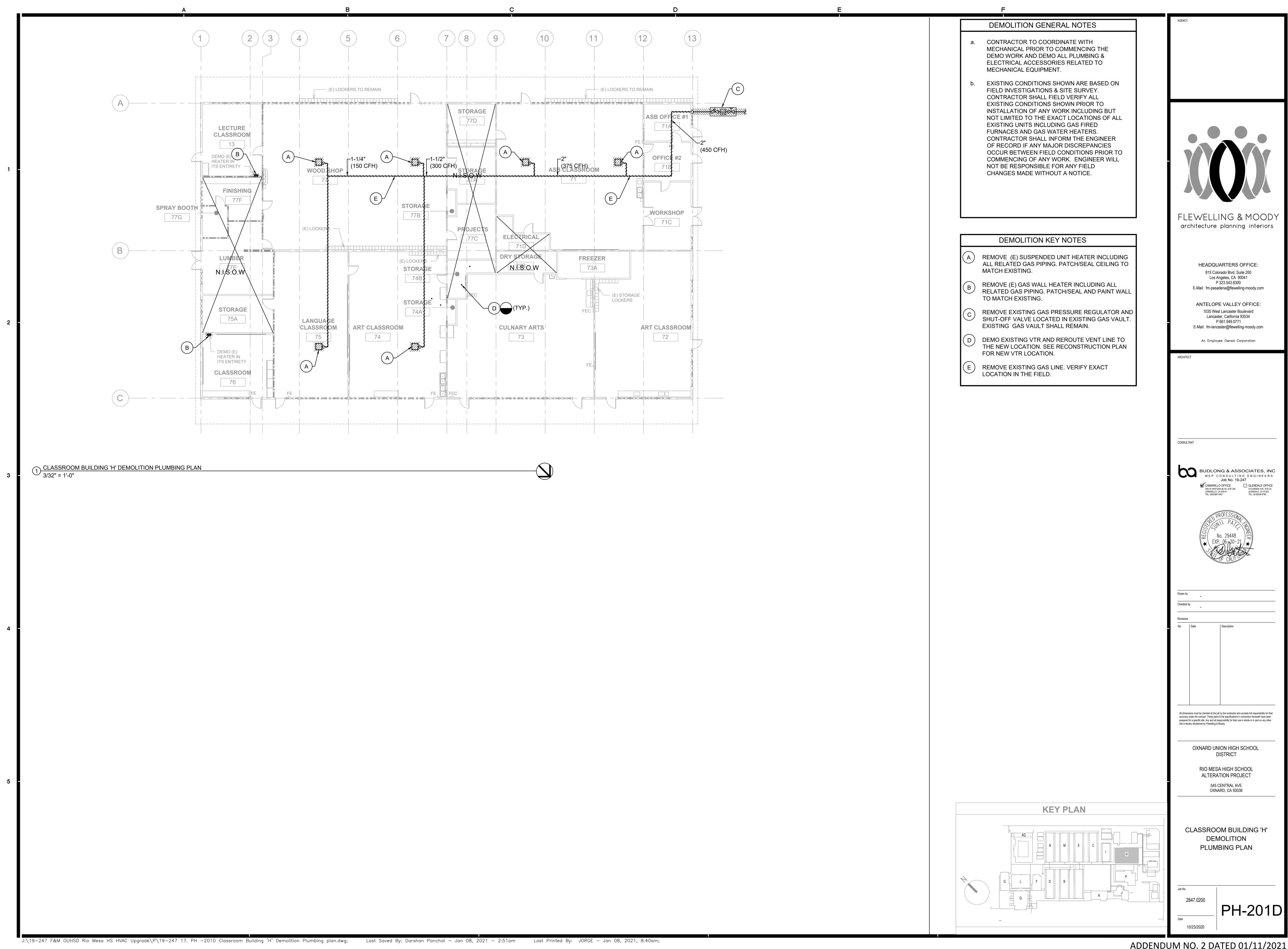
CLASSROOM BUILDING 'E' RECONSTRUCTION PLUMBING PLAN

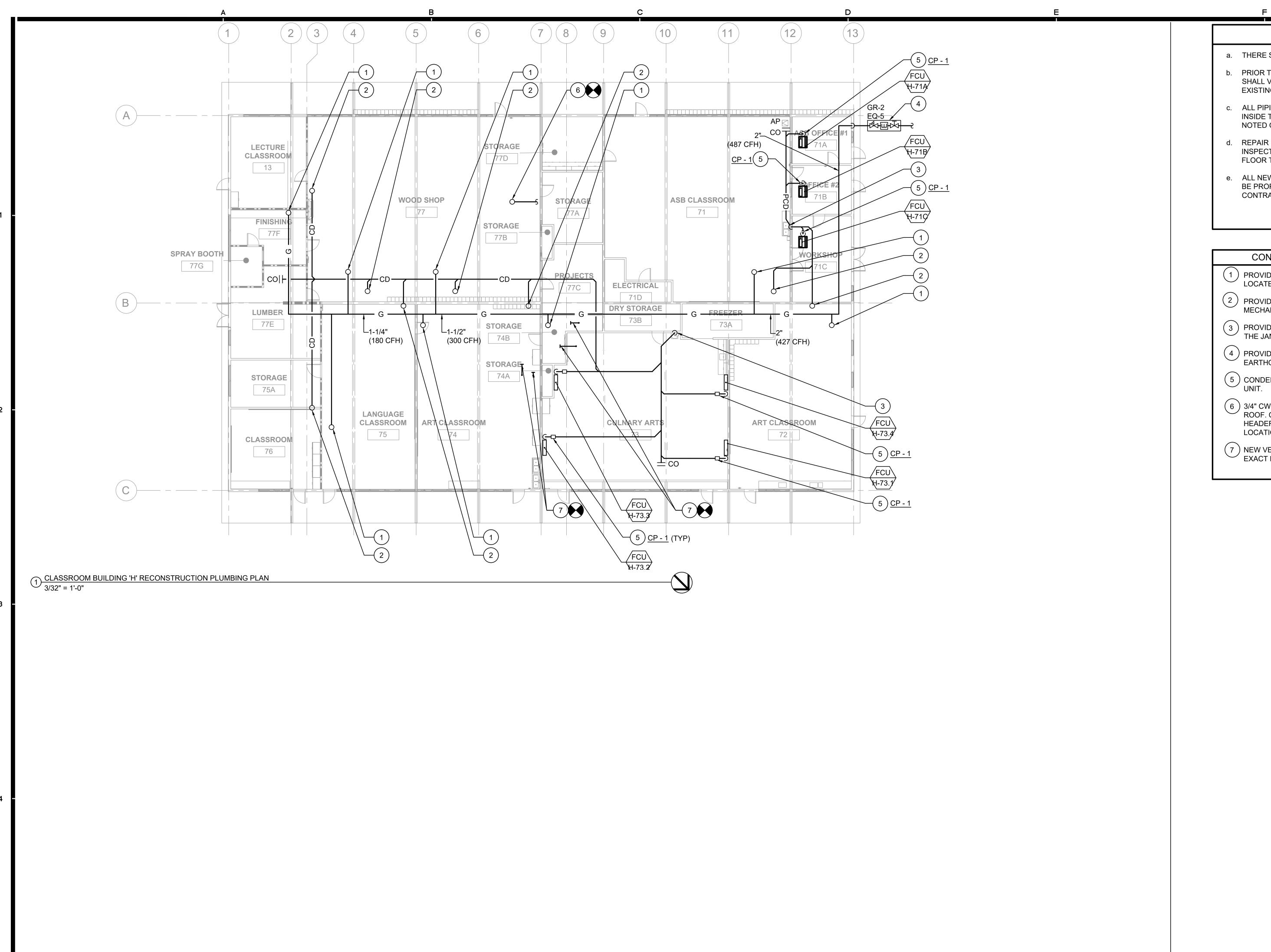
2847.0200

PE-201

KEY PLAN

J:\19—247 F&M OUHSD Rio Mesa HS HVAC Upgrade\P\19—247 15. PE—201 Classroom Building 'E' Reconstruction Plumbing Plan.dwg; Last Saved By: Darshan Panchal — Jan 08, 2021 — 4:08am Last Printed By: JORGE — Jan 08, 2021, 8:40am;





J:\19—247 F&M OUHSD Rio Mesa HS HVAC Upgrade\P\19—247 18. PH—201 Classroom Building 'H' Reconstruction Plumbing plan.dwg; Last Saved By: Darshan Panchal — Jan 08, 2021 — 2:50am

GENERAL NOTES


- a. THERE SHALL BE NO SERVICE INTERRUPTION.
- PRIOR TO COMMENCING WORK CONTRACTOR SHALL VERIFY EXACT DEPTH AND LOCATION OF EXISTING GAS PIPING LINES AT THE FIELD.
- c. ALL PIPING ON THIS PLAN SHALL BE CONCEALED INSIDE THE WALL, FLOOR OR CEILING UNLESS NOTED OTHERWISE.
- d. REPAIR PAVING AFTER INSTALLATION AND INSPECTION OF UTILITIES INSTALLED. PAINT FLOOR TO MATCH PREVIOUS CONDITIONS.
- e. ALL NEW PIPE PENETRATION AT THE ROOF SHALL BE PROPERLY SEALED BY THE INSTALLING ROOF CONTRACTOR. SEE ARCHITECTURAL DRAWINGS.

CONSTRUCTION KEY NOTES

- 1 PROVIDE GAS TO THE MECHANICAL UNIT LOCATED ON THE ROOF.(SEE DET.#4.1/P-002)
- 2 PROVIDE CONDENSATE DRAIN TO THE MECHANICAL UNIT LOCATED ON ROOF.
- 3 PROVIDE 3/4" PUMPED CONDENSATE DRAIN TO THE JANITOR SINK.
- 4 PROVIDE NEW GAS PRESSURE REGULATOR, EARTHQUAKE VALVE AND SHUT-OFF VALVE.
- (5) CONDENSATE PUMP CONNECTED TO FAN COIL UNIT.
- 6 3/4" CW SUPPLY TO HOSE BIBB LOCATED ON ROOF. CONNECT WITH EXISTING WATER HEADER. CONTRACTOR TO VERIFY EXACT LOCATION ON FIELD.
- 7 NEW VENT THROUGH ROOF LOCATION. VERIFY EXACT LOCATION IN THE FIELD.

LOW PRESSURE GAS SIZING CHART		
250' TDL @ 8" W.C.		
PIPE	MAX. CFH	
1/2"	30	
3/4"	63	
1"	119	
1-1/4"	244	
1-1/2"	366	
2"	704	
3"	1980	
4"	4050	

KEY PLAN





FLEWELLING & MOODY architecture planning interiors

HEADQUARTERS OFFICE:

815 Colorado Blvd, Suite 200
Los Angeles, CA 90041
P 323.543.8300
E-Mail: fm-pasadena@flewelling-moody.com

ANTELOPE VALLEY OFFICE:

1035 West Lancaster Boulevard
Lancaster, California 93534
P 661.949.0771
E-Mail: fm-lancaster@flewelling-moody.com

An Employee Owned Corporation

ARCHITECT

CONSULTANT

BUDLONG & ASSOCIATES, INC

MEPCONSULTING ENGINEERS

Job No. 19-247

CAMARILLO OFFICE

400 W VENTURA BLVD, STE 240
CAMARILLO, CA 93010
TEL: (805)987-4001

GLENDALE CA 91203
TEL: (818)638-8780



Checked by

Revisions

No. Date Description

All dimensions must be checked at the job by the contractor who accepts full responsibility for their accuracy under the contract. These plans & the specifications in connection therewith have been prepared for a specific site. Any and all responsibility for their use in whole or in part on any other site is hereby disclaimed by Flewelling & Moody.

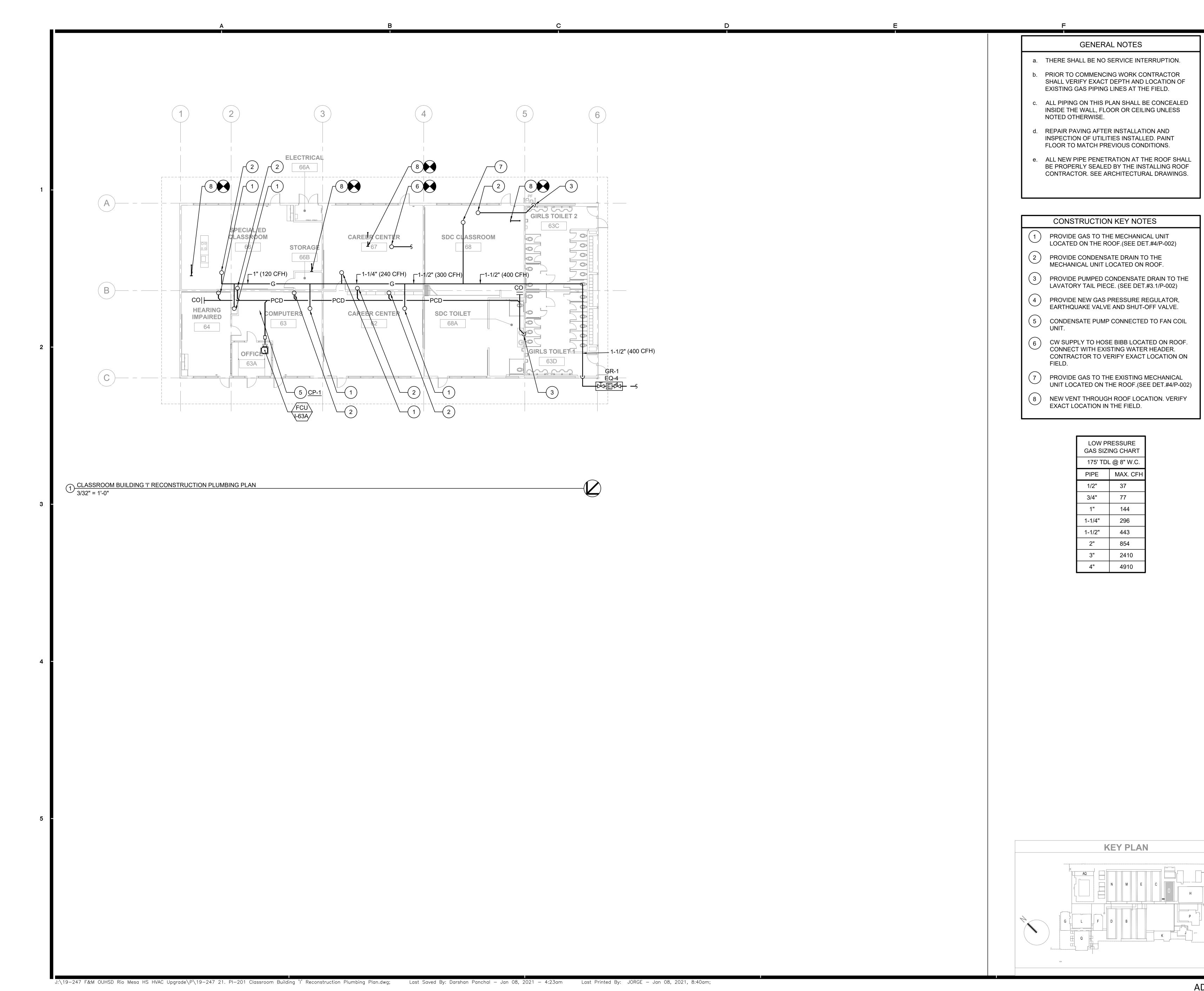
OXNARD UNION HIGH SCHOOL DISTRICT

RIO MESA HIGH SCHOOL ALTERATION PROJECT 545 CENTRAL AVE OXNARD, CA 93036

CLASSROOM BUILDING 'H' RECONSTRUCTION PLUMBING PLAN

2847.0200

PH-201



FLEWELLING & MOODY architecture planning interiors HEADQUARTERS OFFICE: 815 Colorado Blvd, Suite 200 Los Angeles, CA 90041 P 323.543.8300 E-Mail: fm-pasadena@flewelling-moody.com ANTELOPE VALLEY OFFICE: 1035 West Lancaster Boulevard Lancaster, California 93534 P 661.949.0771 E-Mail: fm-lancaster@flewelling-moody.com An Employee Owned Corporation ARCHITECT BUDLONG & ASSOCIATES, INC
MEP CONSULTING ENGINEERS MEP CONSULTING ENGINEERS
Job No. 19-247 CAMARILLO OFFICE

400 W VENTURA BLVD, STE 240
CAMARILLO, CA 93010
TEL: (805)987-4001

GLENDALE, CA 91203
TEL: (818)638-8780 Checked by

All dimensions must be checked at the job by the contractor who accepts full responsibility for their accuracy under the contract. These plans & the specifications in connection therewith have been prepared for a specific site. Any and all responsibility for their use in whole or in part on any other

OXNARD UNION HIGH SCHOOL DISTRICT

RIO MESA HIGH SCHOOL ALTERATION PROJECT

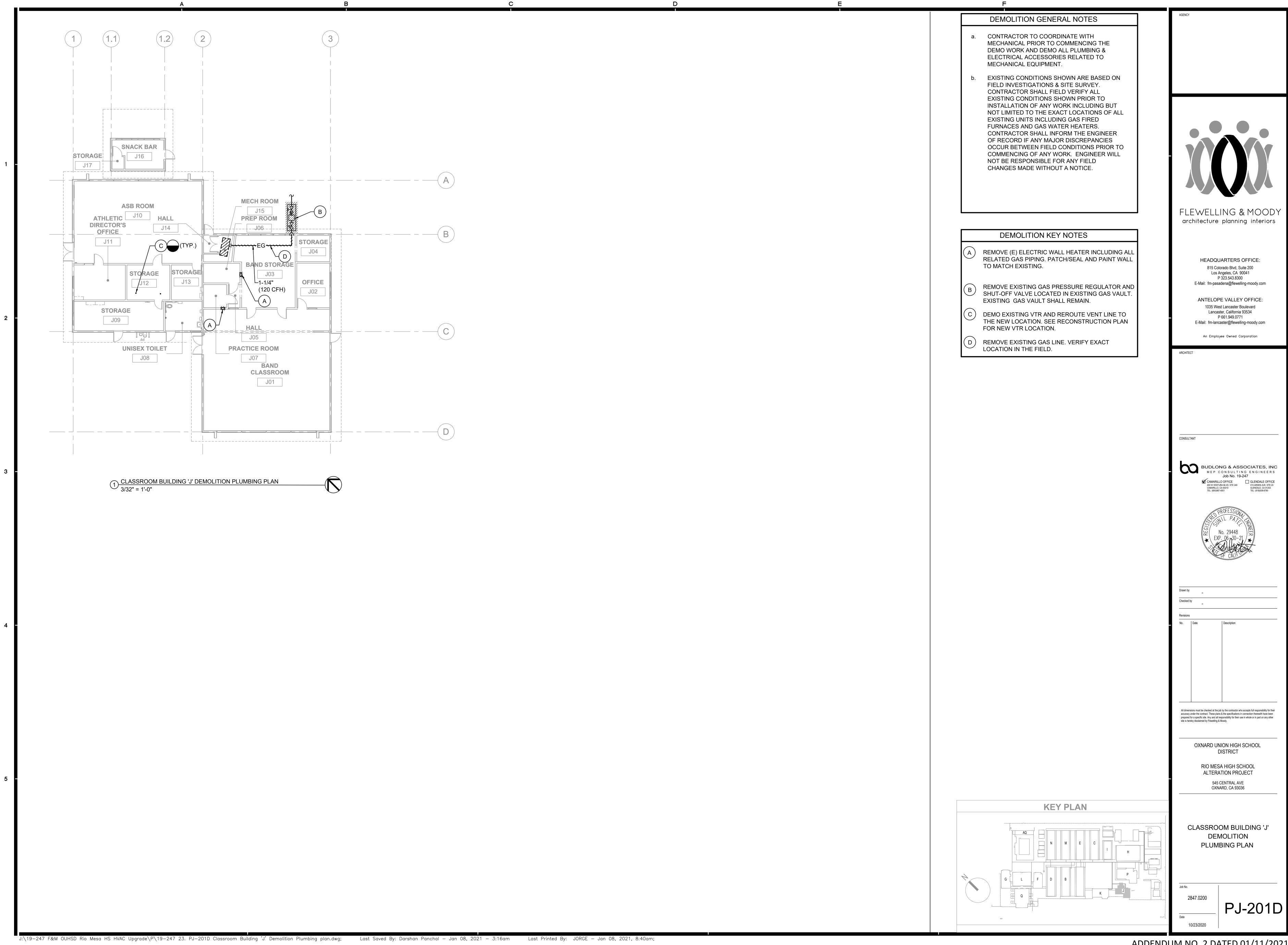
545 CENTRAL AVE OXNARD, CA 93036

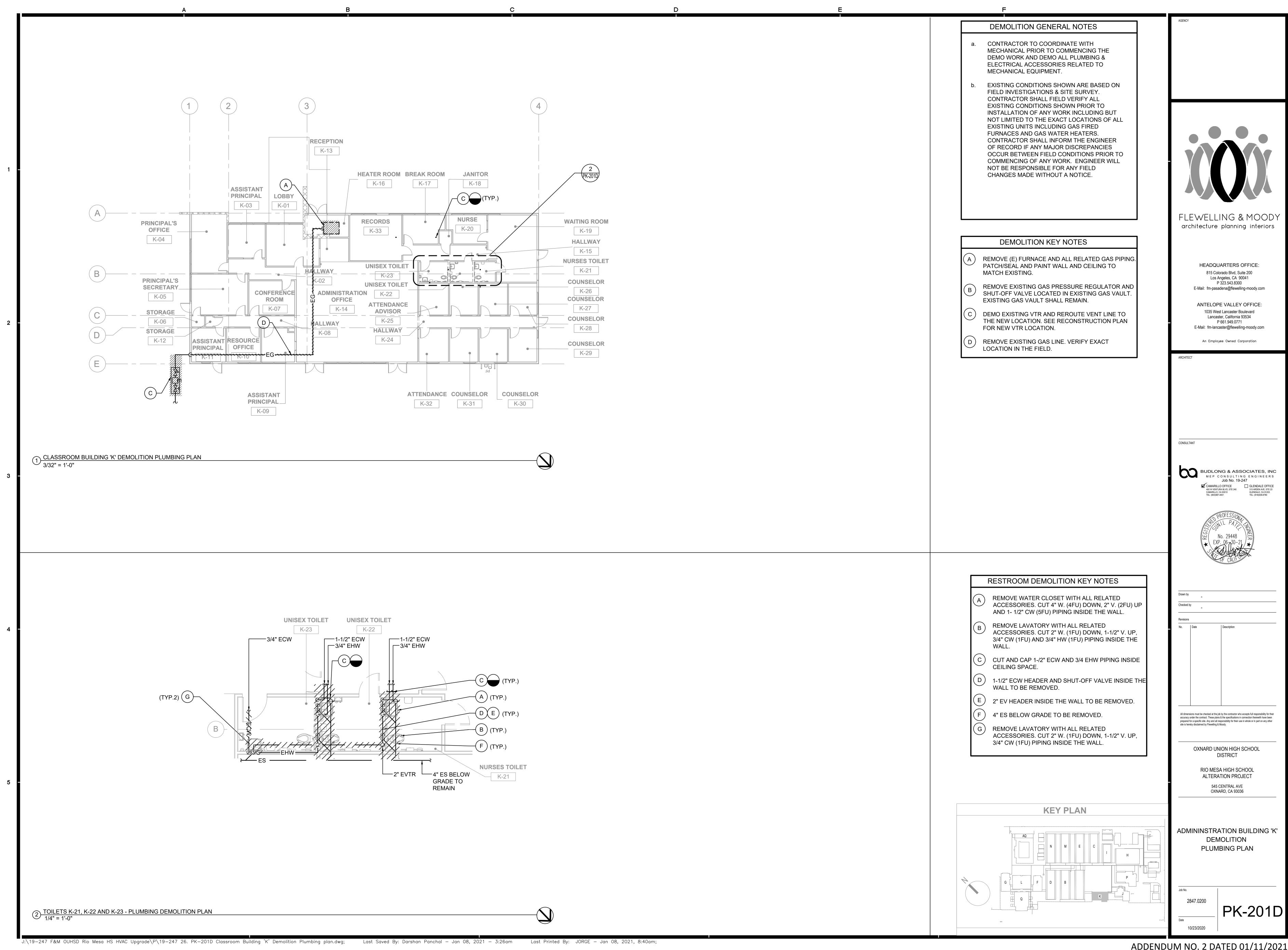
CLASSROOM BUILDING 'I'

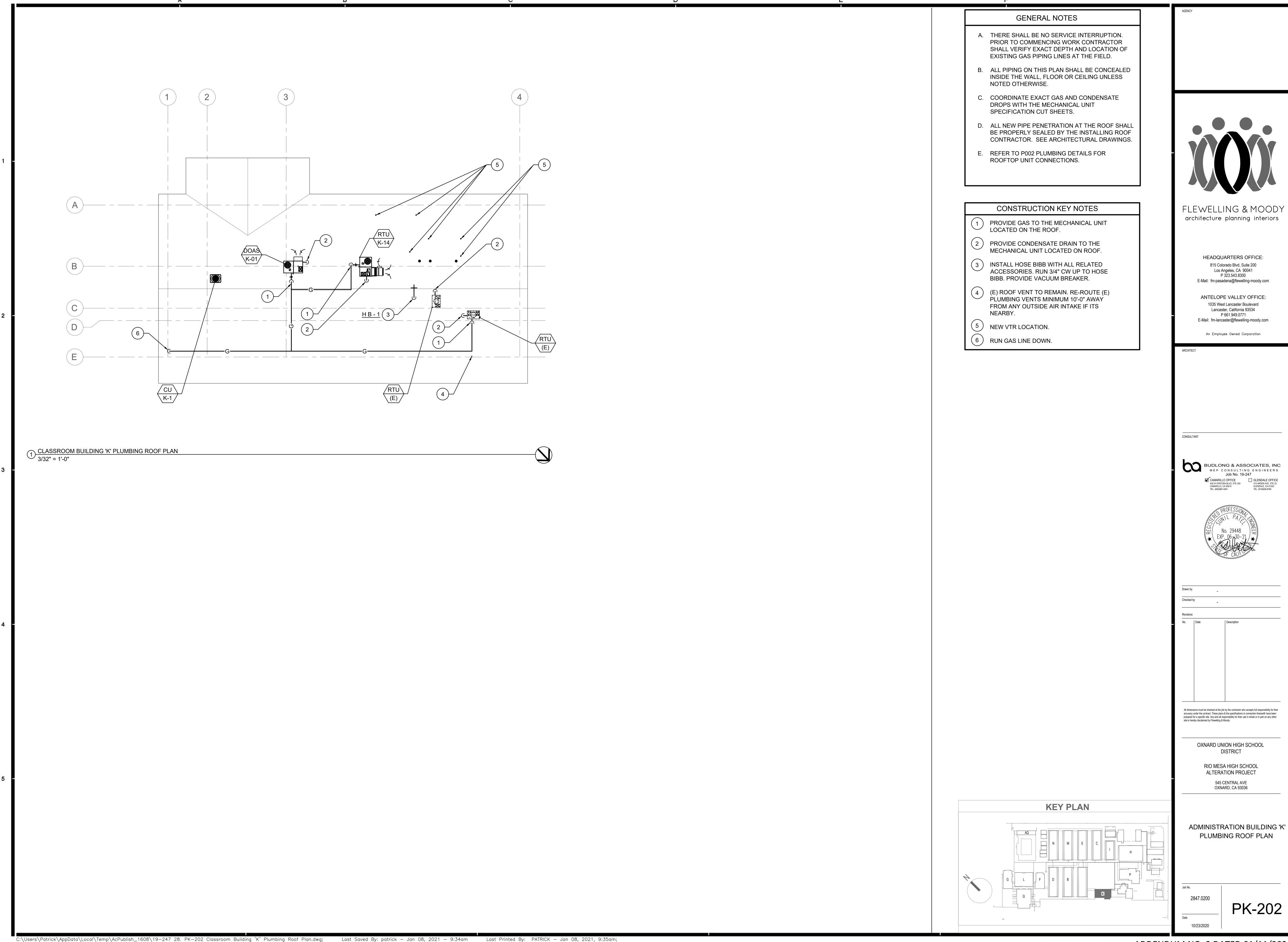
RECONSTRUCTION PLUMBING PLAN

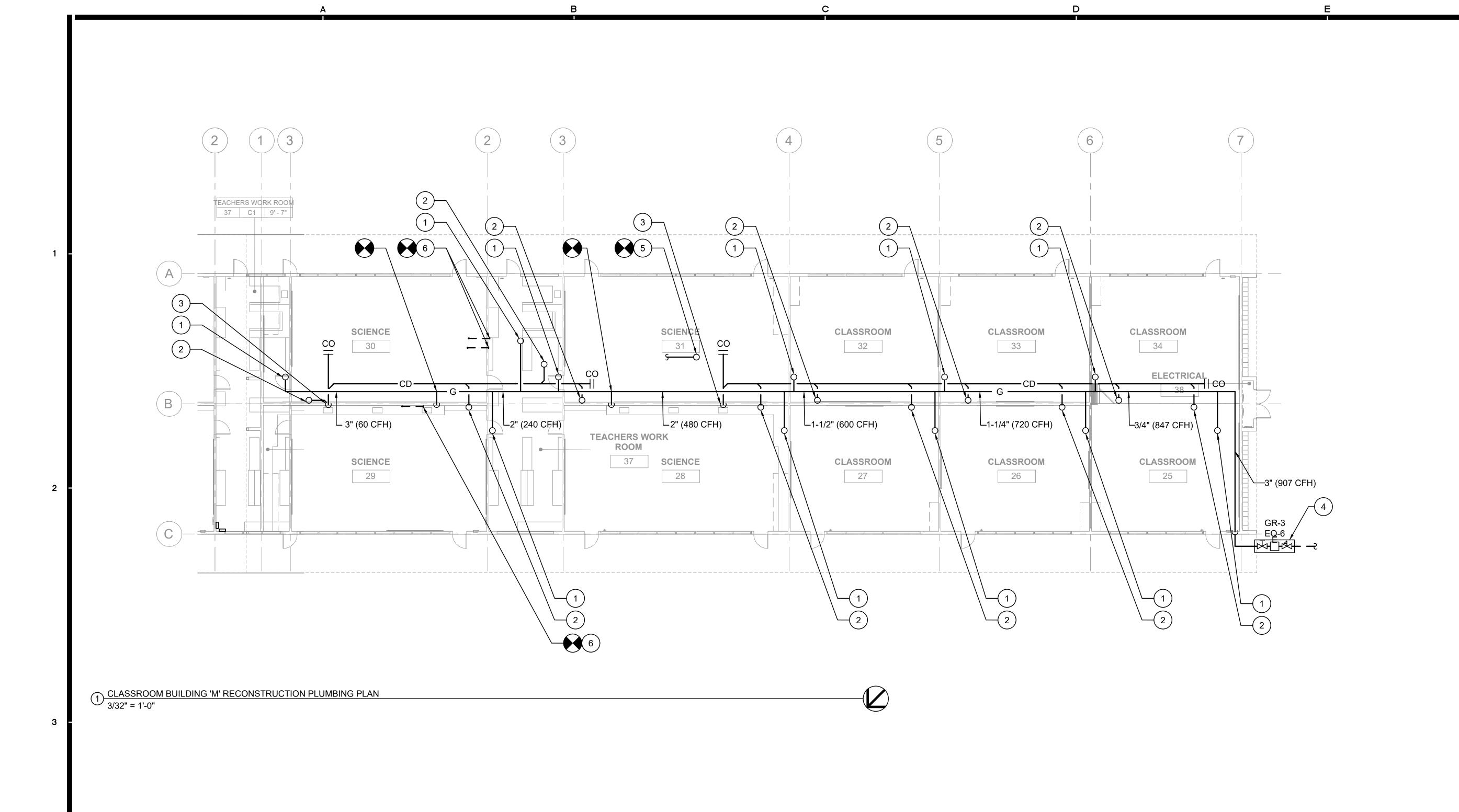
PI-201

site is hereby disclaimed by Flewelling & Moody.










- a. THERE SHALL BE NO SERVICE INTERRUPTION.
- PRIOR TO COMMENCING WORK CONTRACTOR SHALL VERIFY EXACT DEPTH AND LOCATION OF EXISTING GAS PIPING LINES AT THE FIELD.
- c. ALL PIPING ON THIS PLAN SHALL BE CONCEALED INSIDE THE WALL, FLOOR OR CEILING UNLESS NOTED OTHERWISE.
- d. REPAIR PAVING AFTER INSTALLATION AND INSPECTION OF UTILITIES INSTALLED. PAINT FLOOR TO MATCH PREVIOUS CONDITIONS.
- e. ALL NEW PIPE PENETRATION AT THE ROOF SHALL BE PROPERLY SEALED BY THE INSTALLING ROOF CONTRACTOR. SEE ARCHITECTURAL DRAWINGS.

CONSTRUCTION KEY NOTES

- 1 PROVIDE GAS TO THE MECHANICAL UNIT LOCATED ON THE ROOF.
- 2 PROVIDE CONDENSATE DRAIN TO THE MECHANICAL UNIT LOCATED ON ROOF.
- 3 PROVIDE 3/4" CD TO THE CLASSROOM SINK.
- 4 PROVIDE NEW GAS PRESSURE REGULATOR, EARTHQUAKE VALVE AND SHUT-OFF VALVE.
- (5) 3/4" CW SUPPLY TO HOSE BIBB LOCATED ON ROOF. CONNECT WITH EXISTING WATER HEADER. CONTRACTOR TO VERIFY EXACT LOCATION ON FIELD.
- 6 NEW VENT THROUGH ROOF LOCATION. VERIFY EXACT LOCATION IN THE FIELD.

	RESSURE NG CHART
250' TDL	_ @ 8" W.C.
PIPE	MAX. CFH
1/2"	30
3/4"	63
1"	119
1-1/4"	244
1-1/2"	366
2"	704
3"	1980
4"	4050





FLEWELLING & MOODY architecture planning interiors

HEADQUARTERS OFFICE:

815 Colorado Blvd, Suite 200
Los Angeles, CA 90041
P 323.543.8300
E-Mail: fm-pasadena@flewelling-moody.com

ANTELOPE VALLEY OFFICE:

1035 West Lancaster Boulevard
Lancaster, California 93534
P 661.949.0771
E-Mail: fm-lancaster@flewelling-moody.com

An Employee Owned Corporation

ARCHITECT

CONSULTAN

BUDLONG & ASSOCIATES, INC

MEPCONSULTING ENGINEERS

Job No. 19-247

CAMARILLO OFFICE

400 W VENTURA BLVD, STE 240
CAMARILLO, CA 932010
TEL: (805)987-4001

GLEDDALE, CA 91203
TEL: (818)638-8780



Drawn b	y .		
Checked	d by		
Revision	ns		
No.	Date	Description	

All dimensions must be checked at the job by the contractor who accepts full responsibility for their accuracy under the contract. These plans & the specifications in connection therewith have been prepared for a specific site. Any and all responsibility for their use in whole or in part on any other site is hereby disclaimed by Flewelling & Moody.

OXNARD UNION HIGH SCHOOL DISTRICT

RIO MESA HIGH SCHOOL ALTERATION PROJECT 545 CENTRAL AVE OXNARD, CA 93036

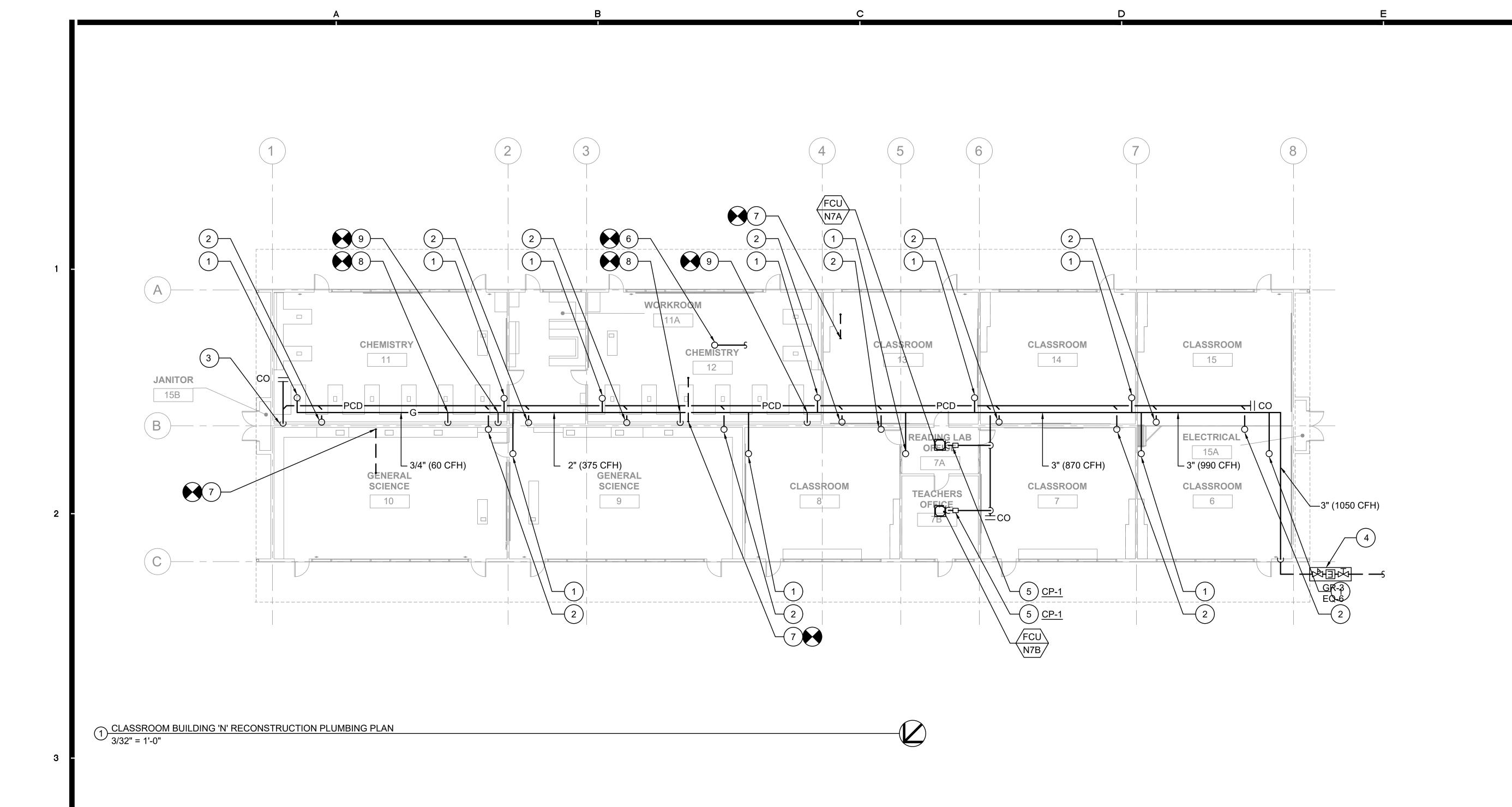
CLASSROOM BUILDING 'M' RECONSTRUCTION PLUMBING PLAN

2847.0200

PM-201

KEY PLAN

l ast Saved By: Darshan Panchal — Jan 08, 2021 — 4:31am Last Printed By: JORGE — Jan 08, 2021, 8:40am;




- a. THERE SHALL BE NO SERVICE INTERRUPTION.b. PRIOR TO COMMENCING WORK CONTRACTOR
- b. PRIOR TO COMMENCING WORK CONTRACTOR SHALL VERIFY EXACT DEPTH AND LOCATION OF EXISTING GAS PIPING LINES AT THE FIELD.
- c. ALL PIPING ON THIS PLAN SHALL BE CONCEALED INSIDE THE WALL, FLOOR OR CEILING UNLESS NOTED OTHERWISE.
- d. REPAIR PAVING AFTER INSTALLATION AND INSPECTION OF UTILITIES INSTALLED. PAINT FLOOR TO MATCH PREVIOUS CONDITIONS.

ALL NEW PIPE PENETRATION AT THE ROOF SHALL BE PROPERLY SEALED BY THE INSTALLING ROOF CONTRACTOR. SEE ARCHITECTURAL DRAWINGS.

CONSTRUCTION KEY NOTES

- 1 PROVIDE GAS TO THE MECHANICAL UNIT LOCATED ON THE ROOF.
- 2 PROVIDE CONDENSATE DRAIN TO THE MECHANICAL UNIT LOCATED ON ROOF.
- (3) PROVIDE 3/4" CD TO THE CLASSROOM SINK.
- (4) PROVIDE NEW GAS PRESSURE REGULATOR, EARTHQUAKE VALVE AND SHUT-OFF VALVE.
- (5) CONDENSATE PUMP CONNECTED TO FAN COIL UNIT.
- 6 3/4" CW SUPPLY TO HOSE BIBB LOCATED ON ROOF. CONNECT WITH EXISTING WATER HEADER. CONTRACTOR TO VERIFY EXACT LOCATION ON FIELD.
- 7 NEW VENT THROUGH ROOF LOCATION. VERIFY EXACT LOCATION IN THE FIELD.
- (8) CONNECT EXISTING 3/4" GAS TO NEW GAS LINE.
- 9 CONNECT EXISTING 1-1/4" GAS TO NEW GAS LINE.

LOW PF GAS SIZI	RESSURE NG CHAF
250' TDL	_ @ 8" W.
PIPE	MAX. C
1/2"	30
3/4"	63
1"	119
1-1/4"	244
1-1/2"	366
2"	704
3"	1980
4"	4050



FLEWELLING & MOODY architecture planning interiors

HEADQUARTERS OFFICE:

815 Colorado Blvd, Suite 200
Los Angeles, CA 90041
P 323.543.8300
E-Mail: fm-pasadena@flewelling-moody.com

ANTELOPE VALLEY OFFICE:

1035 West Lancaster Boulevard
Lancaster, California 93534
P 661.949.0771
E-Mail: fm-lancaster@flewelling-moody.com

An Employee Owned Corporation

ARCHITECT

CONSULT

BUDLONG & ASSOCIATES, INC

MEPCONSULTING ENGINEERS

Job No. 19-247

CAMARILLO OFFICE

400 W VENTURA BLVD, STE 240

CAMARILLO, CA 93010

TEL: (805)987-4001

GLENDALE, CA 91203

TEL: (818)638-8780



Checked by

Revisions

No. Date Description

All dimensions must be checked at the job by the contractor who accepts full responsibility for their accuracy under the contract. These plans & the specifications in connection therewith have been prepared for a specific site. Any and all responsibility for their use in whole or in part on any other site is hereby disclaimed by Flewelling & Moody.

OXNARD UNION HIGH SCHOOL DISTRICT

RIO MESA HIGH SCHOOL ALTERATION PROJECT 545 CENTRAL AVE OXNARD, CA 93036

CLASSROOM BUILDING 'N' RECONSTRUCTION PLUMBING PLAN

2847.0200

PN-201

